

CONTACT ORDERING CODE



Indirect Wall/Ceiling







Runner is an indirect, linear, surface mount for wall or ceiling. It delivers even illumination on the surface and is offered in 16" and 36" lengths with a white finish. It includes a flush mount field paintable junction box cover.

HOUSING

Extruded aluminum housing with white finish.

MOUNTING

Mount to 3-1/2" to 4" octagonal or 4" square recessed junction box.

ELECTRICAL/CONTROLS

- Dimmer: Lutron DVELV-300P

- ETLus Listed to UL1598 (suitable for dry and damp locations)
- cETL Listed to CSA C22.2 #250.0
- ADA Compliant

LED INFO

- LED: Edison SMD LED Strip
- Lumen Maintenance: L₇₀ > 50,000 hrs
- Warranty: 5 year limited warranty

ORDERING C	ODE

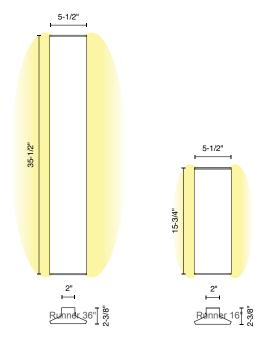
A	٧	D	×	V	
ı				ı	

IM-79

URDERING CODE				
SERIES	WALL	indoor wall sconce		
TYPE	RUN1 RUN2	Runner indirect 16", 16W, 1750lm Runner indirect 36", 30W, 3000lm		
сст	30K	3000K		
CRI	90	90 CRI		
VOLTAGE	UNV	120V-277V		
DIMMING	10V	0-10V dimming to 10%		
FINISH	WH	white		

ORDERING CODE

Follow the steps to specify your fixture, example: WALL - RUN1 - 30K - 90 - UNV - 10V - WH





Junction Box Cover Plate, White (Included, Optional use)